

1800 682 626 www.equipsuper.com.au



SuperRatings Assessment

Equip Super is an industry fund founded in 1931 as the Provident Fund of the State Electricity Commission of Victoria with membership now open to the general public. In 2019, Equip Super partnered with Catholic Super in a joint venture under a shared trustee. The fund was the winner of the 2024 Member Education award and was nominated as a finalist for the 2024 MyChoice Super of the Year, 2024 Service Quality and 2024 Accountability and Transparency awards.

The investment menu consists of 8 Diversified and 4 Single Sector options, including the Future Focus investment option for the ethical investor. The Balanced Growth option underperformed the SuperRatings Index over the 3-year period to 30 June 2023; however, outperformed across other assessed time periods.

Fees are lower than the industry average across all account balances assessed, with the asset-based administration fee capped at \$1,100 pa. The fund does not charge a switching fee, or a buy-sell spread.

A full suite of insurance cover is offered, with salary-based or agebased Smart Cover, including Death and Total & Permanent Disablement (TPD) cover, automatically provided to eligible member upon joining the fund depending on employment status. Income Protection (IP) cover is available upon application, covering up to 85% of salary with either a 2year or 5-year benefit period following a 30, 60- or 90-day waiting period.

Equip Super members can take advantage of free retirement seminars, as well as comprehensive financial planning services. The fund also offers a range of online tools, calculators, factsheets and educational videos, as well as the ability to perform transactions through the member online portal or via the mobile app.

A "best value for money" superannuation fund. Well balanced across all key assessment criteria in a robust, secure and proven risk framework. The fund provides features that should assist most individuals to meet their retirement savings goals.

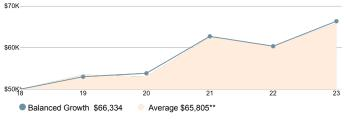
You should contact your financial adviser or this fund before making an investment decision.

Net Benefit on \$50,000 over 5 years

•••	80
••••	51-74%
••••	
	80
••••	51-74%
••••	
•••	- 110
••••	75-100%
••••	
	- 110
••••	75-100%
••••	
	- 80
	51-74%
	— (110)

* Past performance is not a reliable indicator of future performance

Investment Allocation



The Industry Average measures \$50K invested in the primary rated investment option using actual net returns and fees as per the current PDS. Excludes the cost of insurance

nical Ease on ¢50K

Better than Average	O		\bigcirc
Average Fees	\$548	\$2,380	\$4,611
This Fund's Basic Fees	\$467	\$2,127	\$4,202
Fee Comparison	\$50K	\$250K	\$500K
Switching Fee			-
Transaction Cost (%pa)			0.10%
Indirect Cost Ratio (%pa)			-
Investment Fee (%pa)			0.51%
Admin Fee (%pa)*			0.22%
Admin Fee (\$)*			\$52

*Includes costs paid from reserves. ~Modelled on a small (\$500K) employer size. Discounts for larger employers may be obtainable



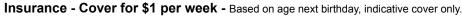
Core Investment Options Available

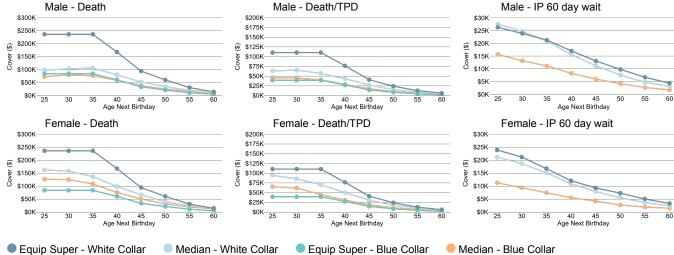
Diversified Options		Growth Assets
Balanced Growth		70%
Growth		82%
Balanced		52%
Capital Stable		35%
Single Sector Options		
Australian Shares		
Overseas Shares		
Cash		
Diversified Fixed Interest		
Individual Shares	Term Deposits	
Not Available	Not Available	

Investment Performance - Key Options



Performance data is annualised for any period greater than one year.





Equip Super - White Collar

Online Claims Management

Insurance Life Event Increases

Long Term Income Protection

Insurance Features

Online Underwriting

Yes

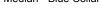
Yes

Yes

No

80

Fund Features		
Financial Planning	Yes	
Mobile App	Yes	
Binding Nominations	Yes	
Valuation Process	Daily Unit Prices	



Δ

About This Fund	
No. of Members	75,666
Fund Size	\$20,562,102,460
Public Offer	Yes
Fund Type	Industry - Public Offer

SuperRatings Assessment Scores Explained

SuperRatings' overall rating of a product is provided by our Platinum, Gold, Silver and Other ratings. The product's assessment across individual components such as investments, insurance and fees is split across quartiles represented by road signs. For instance, "110" denotes the best 25% of performers. SuperRatings: 1300 826 395 Research Analyst: Timon Groza

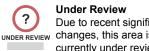


Well Above Benchmark 51-74%

Excellent: Score 75% - 100%



Below Average: Score below 25% Below Benchmark.



Due to recent significant changes, this area is currently under review.

Good: Score 51% - 74%

Above Benchmark.



!

Average: Score 26% - 50% Benchmark.

Alert

In the areas of governance, member servicing, administration, and investment process, the analysis is a qualitative one and the available information has been insufficient to provide a rating. Hence the ALERT symbol.

Issued by SuperRatings Pty Ltd ABN: 95 100 192 283 AFSL 311880 (SuperRatings) which has a commercial relationship with the financial product issuer related to this research. Any expressed or implied rating or advice is limited to General Advice and based solely on consideration of the merits of the financial product(s), without considering any person's particular circumstances. Past performance is not a reliable indicator of future performance. SuperRatings does not warrant the accuracy or completeness of the information in this report nor whether it may have material omissions or misstatements and disclaims all liability, to the extent permitted by law and regulation, in respect of this information. Read the Product Disclosure Statement and seek personal advice before making a decision on the financial product. Any ratings are the property of SuperRatings and must not be reproduced without written permission. © SuperRatings Pty Ltd. All rights reserved.